

Mini-Custom Solid Surface Vanity Tops

FEATURES

- Solid Surface material features a seamless color all the way through. Solid Surface doesn't support bacteria growth. Highly durable, non-porous renewable surface.
- 22¼" Depth eased edge Solid Surface slab cut to length. Lengths from 24½" to 61½".
- Thickness: 1-1/2"
- 4" high x 1/2" deep integral coved backsplash with eased edge profile
- · Single, 4", and 8" faucet hole drillings.
- · Eased front edge profile.
- White solid surface integral bowl or white vitreous china undermount or vessel bowl.
- Side Splash with eased edge profile. Reversible for use or either left or right side. 4" high x 1/2" deep loose side splash is set on after backsplash is installed and butts up to backsplash. Side splash length stops at front edge where profile begins.
- 10 Year Ltd. Residential Warranty 3 Year Ltd. Commercial Warranty

COLORS

· 4 Solid Surface colors

Front Edge Profile

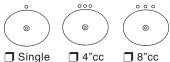


Integral Coved Backsplash





To Be Specified: Faucet Hole Drilling



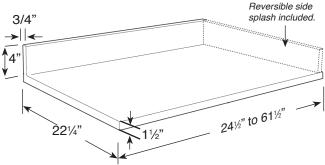
Faucet Hole Drillings approx. 2½" from cut-out. Allow 1/4" variance.

To Be Specified: Vanity Top Color Solid Surface Colors



Colors shown on back

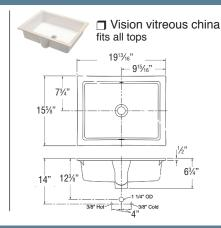




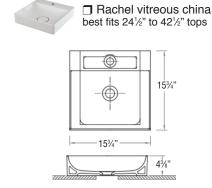
To Be Specified: Vanity Bowl

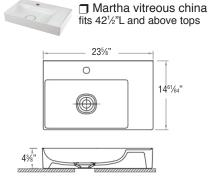
Undermount Bowls





Above Counter Bowls





MINI-CUSTOM Solid Surface Vanity Top Colors











☐ White Carrara 91 ☐ Sand Mountain 94

☐ Almond Sky 96

☐ Sea Shore 86