

Style. Strength. Simplicity.

Lightweight and Durable A² Composite Bathware



A True American Advantage



What is A Composite?

A² is a true American Advantage. Lightweight and durable A² Composite is an American made, engineered compound of resin, glass and special fillers formed into sheets. These sheets are placed under extreme pressure and heat to liquefy the compound, allowing it to flow and take the shape of almost any form imaginable.

The results are the shower and tub/shower models you see here. Simple, stylish and a snap to install.



Easy Installation


 Sectional, lightweight pieces can be installed by one person

Designer Styling

- Versatile design blends with any decor
- New minimalist design has modern touch

Engineered to Last

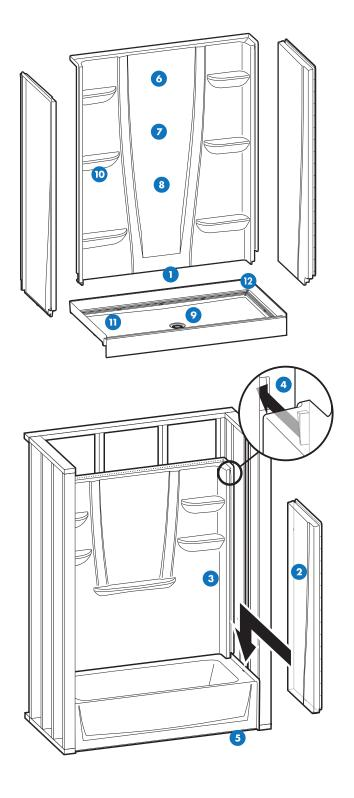
• Pre-leveled base and strong structural ribs



Innovation is in the A Details

The A² 4-piece sectional collection is designed for quick and easy installation, with sections that interlock for a seamless fit without the need for special brackets, clips or caulking. It's the perfect fit for tight spaces, like bathroom remodels. It's made with a durable composite material that's strong, but sleek enough to fit into any modern design. Innovative?

We think so. And we think our customers will feel the same.



Product Features

Installation Features

- 1 4-piece sectional models
- 2 Lightweight pieces
- 3 100% caulk free
- 4 Simple tongue and groove connections
- 5 Pre-leveled base
- Installs directly to stud wall
- No need for additional backing
- No bedding material required

Aesthetic Features

- 6 Durable, high gloss finish
- Clean, smooth wall design
- 8 Bright white color
- New minimalist designs feature modern, flat-front skirts

Design Features

- Left, right and center drain configurations
- Multiple toiletry shelves for extra storage
- Slip-resistant, textured bottom
- Patented water management system
- Available with backing for future grab bar placement
- Bathtubs and no-slot pans can be used for tile-up wall applications.
- Newest models feature single-piece AFR skirt design
- Compatible with a variety of doors from the American Bath Group portfolio
- 15 year limited residential warranty







3232CPANNS

32 x 32 x 6

Center Drain

Square

3636CPANNS

36 x 36 x 6

Center Drain

Square

4242CPANNS

42 x 42 x 6

Center Drain

Square



4834CPANNS

48 x 34 x 6

Center Drain

Rectangle



6030CPANNSL/R

60 x 30 x 6

Left or Right Drain

Rectangle




6034CPANNS

60 x 34 x 6

Center Drain

Rectangle







3232CSA 3232CSA 32" x 32" x 76" Center Drain



3636CS 3636CSA 36" x 36" x 76" Center Drain



6034CSA 6034CSA 60" x 34" x 76" Center Drain



4834CS 4834CSA 48" x 34" x 76" Center Drain



6030CS 6030CSA 60" x 30" x 76" Left or Right Hand Drain







6030CTS

60" x 30" x 76"

6030CTSM

60" x 30" x 79"

Above-floor tub/shower

Left or Right Hand Drain



6042CTS

60" x 42" x 79"

6042CTSM

60" x 42" x 82"

Above-floor tub/shower

Left or Right Hand Drain



6030CTS2

6030CTS2A

60" x 30" x 76

6030CTSM2

6030CTSM2A

60" x 30" x 79" Above-floor tub/shower

Left or Right Hand Drain



6042CTS2

6042CTS2A

60" x 42" x 79"

6042CTSM2

6042CTSM2A

60" x 42" x 82"

Above-floor tub/shower

Left or Right Hand Drain



6036CTS

60" x 36" x 79"

6036CTSM

60" x 36" x 82"

Above-floor tub/shower

Left or Right Hand Drain



6036CTS2

6036CTS2A

60" x 36" x 79"

6036CTSM2

6036CTSM2A

60" x 36" x 82"

MODELS LISTED IN BLACK FEATURE REINFORCED WALLS FOR FUTURE GRAB BAR INSTALLATION

Above-floor tub/shower

Left or Right Hand Drain











6030CTL/R

60" x 30" x 15"

6030CTML/R

60" x 30" x 18"

Above-floor tub

Left or Right Hand Drain



6036CTL/R 60" x 36" x 18" 6036CTML/R 60" x 36" x 21"

Above-floor tub

Left or Right Hand Drain



6042CTL/R

60" x 42" x 18"

6042CTML/R

60" x 42" x 21"

Above-floor tub

Left or Right Hand Drain



New Minimalist Tubs and Tub-Showers



Simple shapes and clean lines create a casually sophisticated feel that works beautifully with any décor. A minimalist bathing well gives these models a modern touch, and a clean one-piece flat front skirt (in standard and above-floor rough) offers improved structure and rigidity.



| 6030CTSMIN |
|--------------------------|
| 6030CTSMINA |
| 60" x 30" x 76" |
| 6030CTSMM |
| 6030CTSMMA |
| 60" x 30" x 79" |
| Above-floor tub/shower |
| Left or Right Hand Drain |
| |



| 6030CTSMIN2 | |
|--------------------------|--|
| 6030CTSMN2A | |
| 60" x 30" x 76 | |
| 6030CTSMM2 | |
| 6030CTSMM2A | |
| 60" x 30" x 79" | |
| Above-floor tub/shower | |
| Left or Right Hand Drain | |
| | |



| 6032CTSMIN |
|--------------------------|
| 6032CTSMINA |
| 60" x 32" x 79" |
| 6032CTSMM |
| 6032CTSMMA |
| 60" x 32" x 82" |
| Above-floor tub/shower |
| Left or Right Hand Drain |
| |



| 6032CTSMIN2 | |
|----------------------|-------|
| 6032CTSMN2A | |
| 60" x 32" x 79 | |
| 6032CTSMM2 | |
| 6032CTSMM2A | |
| 60" x 32" x 82" | |
| Above-floor tub/sho | ower |
| Left or Right Hand I | Drain |

New Minimalist Bathtubs



6030CTMIN

60" x 30" x 15"

6030CTMM

60" x 30" x 18"

Above-floor tub

Left or Right Hand Drain



6032CTMIN

60" x 32" x 18"

6032CTMM

60" x 32" x 21"

Above-floor tub

Left or Right Hand Drain





www.a2bath.com